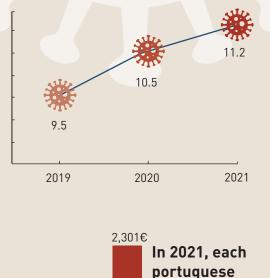


## HEALTH **EXPENDITURE** IN PORTUGAL

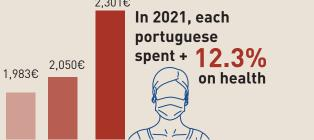
**How** much was spent? Current expenditure, as % of GDP

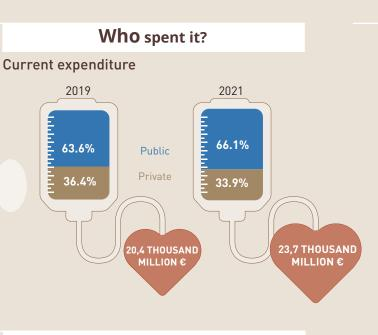


2020

2019

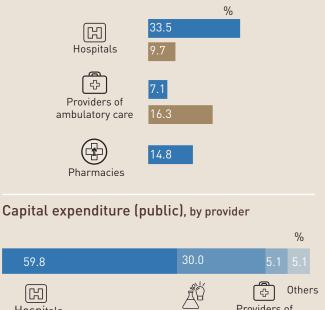
2021





Where did it increase the most? 2020





R&D

Where was it spent?

Current expenditure, by main provider

Hospitals

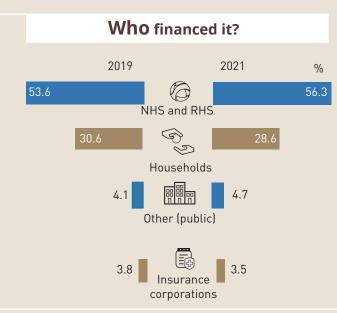
13.8

2020

Providers of

ambulatory

care



Source: Statistics Portugal, Health Satellite Account, Base 2016, 2020 (provisional), 2021 (preliminary). GDP - Gross Domestic Product; SNS - National Health Service; SRS - Regional Health Services; R&D - Research and Development | Public Private