

28 February 2018

Monthly Employment and Unemployment Estimates January 2018

December unemployment rate at 8.0%

The December 2017 unemployment rate was 8.0%, down by 0.1 percentage points (p.p.) from the previous month's level, by 0.5 p.p. from three months before and by 2.2% from the same month of 2016. That value corresponds to an upwards revision of 0.2 p.p. from the provisional estimate released one month ago and only going back to July 2004 it is possible to find a rate lower than that.

Statistics Portugal estimates that the November unemployed population was 412.3 thousand people, having decreased by 1.3% from the previous month's level (5.5 thousand fewer people). The employed population estimate was 4,771.5 thousand people, having increased by 0.4% (19.7 thousand more people) from the previous month's level.

The provisional unemployment rate estimate for January 2018 was 7.9%. For this month, the provisional estimate for the unemployed population was 410.6 thousand people and that for the employed population was 4,773.4 thousand people.

Monthly Employment and Unemployment Estimates Main indicators											
		Seasonally adjusted data									
	Unit	Dec 2016	Jan 2017	Sep 2017	Oct 2017	Nov 2017	Dec 2017	Jan 2018 (p			
Active population (15 to 74)		5,124.2	5,128.7	5,158.3	5,165.5	5,169.5	5,183.7	5,184			
Employed population (15 to 74)	Thousands	4,604.0	4,611.0	4,718.0	4,730.5	4,751.8	4,771.5	4,773			
Unemployed population (15 to 74)		520.3	517.7	440.3	434.9	417.8	412.3	410			
Employment rate (15 to 74)	%	59.1	59.1	60.6	60.8	61.1	61.3	61			
Unemployment rate (15 to 74)	70	10.2	10.1	8.5	8.4	8.1	8.0	7			

Source: Statistics Portugal, Labour Force Survey.

Note: (p) - Provisional estimates.

A. Employed population and employment rate ⁽¹⁾

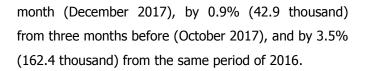
In December 2017, the employed population estimate was 4,771.5 thousand people, having increased by 0.4% (19.7 thousand) from the previous month (November 2017), by 1.1% (53.5 thousand) from three months before (September 2017), and by 3.6% (167.5 thousand) from the same month of 2016. That

value was revised downwards, from the provisional one released a month ago, by 0.1% (4.5 thousand).

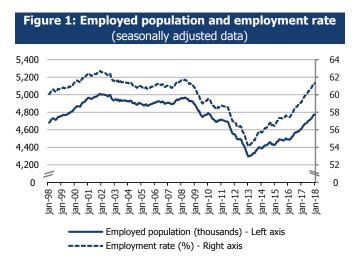
In January 2018, the provisional estimate for the employed population was 4,773.4 thousand people, having increased by 1.9 thousand (which corresponds to a nearly null relative change) from the previous

⁽¹⁾ In the estimates published on this Press Release, obtained as described in the technical note (annex), it was considered the population aged 15 to 74 and the values were seasonally adjusted (unless otherwise stated).





The employment rate was 61.3%, having remained unchanged from the previous month's level, and having increased by 0.5 percentage points (p.p.) from three months before and by 2.2 p.p. from January 2017.



Note: The January 2018 estimates are provisional.

B. Unemployed population and unemployment rate

In December 2017, the unemployed population estimate was 412.3 thousand people, having decreased by 1.3% (5.5 thousand) from November 2017, by 6.4% (28.0 thousand) from September 2017, and by 20.8% (108.0 thousand) from December 2016. That value was revised upwards by 2.7% (10.8 thousand).

Similarly, in January 2018, the provisional estimate for the unemployed population was 410.6 thousand people, having decreased by 0.4% (1.7 thousand) from the previous month (December 2017), by 5.6% (24.3 thousand) from the value observed three months before (October 2017), and by 20.7% (107.1 thousand) from the same month one year ago.

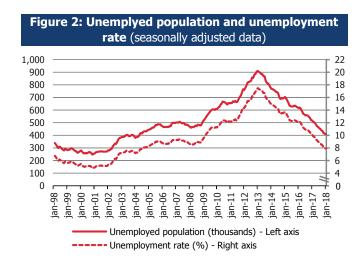
INSTITUTO NACIONAL DE ESTATÍSTICA

STATISTICS PORTUGAL

As a result of the above described movements, the unemployment rate of December 2017 was estimated at 8.0%, which corresponds to an upwards revision of 0.2 p.p. from the provisional estimate. Only going back to July 2004 it is possible to find a rate lower than this. That rate decreased by 0.1 p.p. from the previous month, by 0.5 p.p. from three months before, and by 2.2 p.p. from one year before.

In January 2018, the provisional estimate for the unemployment rate was 7.9%, having decreased by 0.1 p.p. from the previous month's level, by 0.5 p.p. from October 2017, and by 2.2 p.p. from January 2017.

The youth unemployment rate stood at 22.2% and remained unchanged from the month before, while the adults' unemployment rate was 6.8% and decreased by 0.1 p.p. from that month.



Note: The January 2018 estimates are provisional.



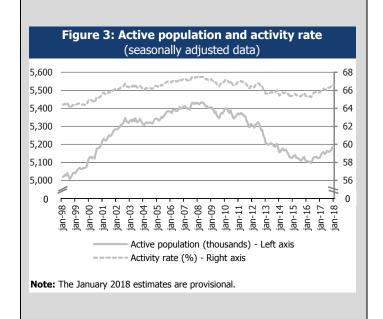
Active, employed and unemployed population since 1998

press release

From February 1998 (month that began the monthly employment and unemployment estimates' series) to November 2000, the unemployed population and the unemployment rate decreased following a more or less continuous path, having strongly increased since then until January 2013, the month where both indicators reached their highest values (909.7 thousand individuals and 17.5%, respectively). In this last month, a trend inversion was observed with consecutive decreases, occasionally interrupted, until January 2018.

The employed population and the employed rate evolved symmetrically, reaching their lowest values in January 2013 (4,295.7 thousand and 54.2%, respectively) and depicting an upward trend since that month.

From January 2013 to present, the employed population increased by 11.1% (477.7 thousand) and the unemployed population decreased by 54.9% (499.1 thousand). In the same period, the active population decreased by 0.4% (21.4 thousand). Nonetheless, in the last four months the active population has been consistently increasing, totalizing more 25.8 thousand individuals than in September 2017. In this period of time, the employed population (55.4 increased by 1.2% thousand) and the 6.7% unemployed population decreased by (29.7 thousand).







		Seasonally adjusted data						Not seasonally adjusted data					
	Jan 2017	Oct 2017	Nov 2017	Dec 2017	Jan 2018 (p)	Jan 2017	Oct 2017	Nov 2017	Dec 2017	Jan 2018 (p)			
		Thousands											
Active population (15 to 74)	5,128.7	5,165.5	5,169.5	5,183.7	5,184.1	5,098.9	5,172.3	5,165.6	5,162.3	5,151.5			
Men (15 to 74)	2,616.2	2,631.1	2,630.1	2,636.7	2,636.7	2,599.8	2,636.3	2,629.3	2,624.0	2,618.1			
Women (15 to 74)	2,512.5	2,534.4	2,539.4	2,547.0	2,547.3	2,499.1	2,536.0	2,536.4	2,538.3	2,533.4			
Youth (aged 15 to 24)	367.6	376.9	377.6	371.3	368.1	365.5	382.2	378.9	368.4	365.7			
Adults (aged 25 to 74)	4,761.1	4,788.5	4,791.9	4,812.4	4,816.0	4,733.4	4,790.1	4,786.8	4,793.8	4,785.8			
					%	þ							
Active rate (15 to 74)	65.8	66.4	66.4	66.6	66.6	65.4	66.5	66.4	66.3	66.1			
Men (15 to 74)	70.1	70.7	70.7	70.9	70.7	69.7	70.9	70.7	70.5	70.2			
Women (15 to 74)	61.8	62.4	62.5	62.7	62.7	61.4	62.4	62.5	62.5	62.4			
Youth (aged 15 to 24)	33.6	34.6	34.6	34.1	33.7	33.4	35.1	34.8	33.8	33.5			
Adults (aged 25 to 74)	71.0	71.6	71.6	71.9	71.9	70.6	71.6	71.5	71.6	71.5			

Source: Statistics Portugal, Labour Force Survey.

Notes: (p) - Provisional estimates.

		Not seasonally adjusted data								
	Jan 2017	Oct 2017	Nov 2017	Dec 2017	Jan 2018 (p)	Jan 2017	Oct 2017	Nov 2017	Dec 2017	Jan 2018 (p)
		Thousands								
Employed population (15 to 74)	4,611.0	4,730.5	4,751.8	4,771.5	4,773.4	4,569.0	4,732.7	4,743.6	4,741.9	4,730.5
Men (15 to 74)	2,360.1	2,424.1	2,426.0	2,436.0	2,438.5	2,336.3	2,429.2	2,422.7	2,419.3	2,414.2
Women (15 to 74)	2,250.9	2,306.4	2,325.8	2,335.4	2,335.0	2,232.7	2,303.5	2,320.9	2,322.7	2,316.3
Youth (aged 15 to 24)	274.3	284.3	291.5	288.9	286.3	270.1	284.4	290.0	283.7	282.0
Adults (aged 25 to 74)	4,336.7	4,446.2	4,460.3	4,482.5	4,487.2	4,299.0	4,448.3	4,453.6	4,458.2	4,448.5
					%	þ				
Employment rate (15 to 74)	59.1	60.8	61.1	61.3	61.3	58.6	60.8	61.0	60.9	60.7
Men (15 to 74)	63.2	65.2	65.2	65.5	65.4	62.6	65.3	65.1	65.0	64.7
Women (15 to 74)	55.3	56.8	57.3	57.5	57.5	54.9	56.7	57.2	57.2	57.0
Youth (aged 15 to 24)	25.1	26.1	26.7	26.5	26.2	24.7	26.1	26.6	26.0	25.8
Adults (aged 25 to 74)	64.7	66.4	66.7	67.0	67.0	64.1	66.5	66.6	66.6	66.4

Source: Statistics Portugal, Labour Force Survey.

Note: (p) - Provisional estimates.





	Seasonally adjusted data				Not seasonally adjusted data					
	Jan	Oct	Nov	Dec	Jan	Jan	Oct	Nov	Dec	Jan
	2017	2017	2017	2017	2018 (p)	2017	2017	2017	2017	2018 (p)
	Thousands									
Unemployed population (15 to 74)	517.7	434.9	417.8	412.3	410.6	529.9	439.6	422.0	420.3	421.0
Men (15 to 74)	256.1	207.0	204.2	200.6	198.2	263.4	207.1	206.5	204.7	203.9
Women (15 to 74)	261.5	228.0	213.6	211.6	212.4	266.4	232.5	215.4	215.6	217.1
Youth (aged 15 to 24)	93.3	92.7	86.1	82.4	81.8	95.4	97.8	88.8	84.7	83.7
Adults (aged 25 to 74)	424.4	342.3	331.6	329.9	328.8	434.4	341.8	333.2	335.6	337.3
					ඉ	/o				
Unemployment rate (15 to 74)	10.1	8.4	8.1	8.0	7.9	10.4	8.5	8.2	8.1	8.2
Men (15 to 74)	9.8	7.9	7.8	7.6	7.5	10.1	7.9	7.9	7.8	7.8
Women (15 to 74)	10.4	9.0	8.4	8.3	8.3	10.7	9.2	8.5	8.5	8.6
Youth (aged 15 to 24)	25.4	24.6	22.8	22.2	22.2	26.1	25.6	23.5	23.0	22.9
Adults (aged 25 to 74)	8.9	7.1	6.9	6.9	6.8	9.2	7.1	7.0	7.0	7.0

Source: Statistics Portugal, Labour Force Survey.

Notes: (p) - Provisional estimates.

Employment and Unemployment Statistics – August 2016





TECHNICAL NOTE

Labour Force Survey

The main purpose of the Labour Force Survey is to characterise the population in terms of the labour market. It is a quarterly sample survey, addressed to families occupying the same dwelling in the national territory, which makes available quarterly and annual data.

Most of the characteristics observed in this survey report to the situation in one pre-defined week (from Monday to Sunday), known as reference week. The reference weeks are uniformly distributed throughout the quarters and years. The interviews usually take place in the week following the reference week.

The information is obtained directly, through computer-assisted interview, by using a mixed data collection mode: the initial interview is done face-to-face by an interviewer visiting the household and the other five interviews are done by telephone, if certain requirements are met.

Published data were calibrated by using the population estimates calculated from the final results of Census 2011.

Monthly Employment and Unemployment Estimates

In 2014, Statistics Portugal initiated a monthly release of Labour Force Survey estimates for the main labour market indicators in addition to the usual quarterly estimates releases.

With this initiative, Statistics Portugal intends to provide to users monthly updated information on labour market recent developments, allowing, at the same time, a more complete reading picture than that provided so far by Eurostat in its monthly releases of the unemployed population and unemployment rate estimates for Portugal. With this dissemination, Statistics Portugal satisfies also a specific requirement from the PEEIs (Principal European Economic Indicators).

Taking advantage of the continuous nature of the Labour Force Survey collection process, it is possible to monthly obtain estimates related to successive sets of three months (moving quarters), assuring consistency with the quarterly released estimates.

The monthly estimates refer to *centred* moving quarters, where the reference month (*m*) corresponds to the central month of each moving quarter. In fact, the reference month of each Press Release corresponds to the central month of the quarter composed by m-1, m and m+1 months. As a consequence, the monthly changes are calculated on values that contain common months. Therefore, the comparison of moving quarters without common months should be done in relation to reference months three months earlier.

The option for disseminating centred moving quarters series aimed at avoiding delays in the detection of turning points in the economic cycle that arise from the use of simple moving averages, but it implies that the estimates for the latest released moving quarter are provisional (see "Revisions" section below).

As estimates of centred moving quarters, the values (not seasonally adjusted) of the reference months February, May, August and November of each year correspond to the estimates of the 1st, 2nd, 3rd and 4th natural quarters, respectively, whose results are published and analyzed with greater detail in the quarterly releases of the Labour Force Survey estimates.

The estimates for the last reference month are always provisional, as they correspond to a moving quarter where for the third month the data collection is not completed yet. In fact, for the first two months (m-1 and m) the data collection from the Labour Force Survey is already completed, while for the third month (m+1) only partially collected data are available.

In this context, in each monthly Press Release the provisional estimates for the reference month and the definitive estimates for the previous months are published.

(to be continued)





(continuation)

Information available

The data series selected for monthly releases refer to both employed and unemployed population, by sex and age group, and to the corresponding rates. In relation to these data series, it should be noted the following:

- For the purpose of creating long monthly data series needed for subsequent adjustment of seasonality, the two latest data series of the Labour Force Survey (from 1998 to 2010; from 2011 onwards) were previously linked.
- Unless otherwise stated, the data series analyzed in this Press Release are seasonally adjusted. For this reason, the
 analysis focuses on the comparison with the most recent periods. As agreed, Eurostat started using these estimates in
 its unemployment monthly releases. The original data series (not seasonally adjusted; as in the Statistics Portugal
 quarterly releases), are available in Tables 1 and 2 of the annex and at the Statistics Portugal Portal (www.ine.pt).
- The indicators analyzed in this Press Release were calculated for the age subgroup of those aged 15 to 74 (as in the Eurostat News Release), which differs from the criterion adopted at the Statistics Portugal quarterly releases (people aged 15 and over, in line with the concepts in force of the International Labour Organization).

The back series for all the released and analyzed indicators in this Press Release, since February 1998 (quarter from January to March 1998), are available at the Statistics Portugal Portal.

Due to rounding, totals may not correspond exactly to the sum of the parts.

Revisions

The monthly released data are subject to revisions, as previously mentioned. The revisions come from obtaining the definitive estimates for the previous month (moving quarter) due to the conclusion of its last month collection process. In addition, the revisions also come from the updating of the seasonally adjusted data series whenever a new observation is added. Therefore, in each Press Release the definitive estimates for the previous reference month are published.

The impact of those revisions, measured by the difference between the estimates now released for December 2017 (definitive estimates) and the ones for that month published in the last Press Release, is the following:

Revision of December 2017 estimates - main indicators									
	Unit	Seasonally adjusted data	Not seasonally adjusted data						
Active population (15 to 74)		6.2	4.7						
Employed population (15 to 74)	Thousands	- 4.5	- 6.8						
Unemployed population (15 to 74)		10.8	11.3						
Employment rate (15 to 74)		- 0.1	- 0.1						
Unemployment rate (15 to 74)		0.2	0.2						
Men's unemployment rate (15 to 74)		0.2	0.2						
Women's unemployment rate (15 to 74)	p.p.	0.2	0.2						
Youth unemployment rate (15 to 24)		0.1	0.2						
Adults' unemployment rate (25 to 74)		0.3	0.2						

In December 2017, the upwards revision of the seasonally adjusted unemployment rate (+0.2 p.p.) was followed by the upwards revision both in men and women (+0.2 p.p.) in both), as well as in youth (+0.1 p.p.) and adults (+0.3 p.p.). The upwards revision of the unemployment rate was followed by the upwards revision of the unemployed population (+10.8 thousand; +2.7%) and by the downwards revision of the employed population (-4.5 thousand; -0.1%). In the unemployed population, the highest upwards revision occurred for adults (+3.3%), while in the employed population the major downwards revision was observed for women (-0.3%).

(to be continued)





(continuation)

Some concepts

Unemployed: person aged 15 and 74 who, during the reference period, was simultaneously in the following situations:

- without work, i.e. was not in paid employment or self-employment;
- seeking work, i.e. had taken specific steps in a specified recent period (reference period or the three previous weeks) to seek paid employment or self-employment; and
- currently available for work, i.e. was available for paid employment or self-employment during the reference period.

Employed: person aged 15 and over who, during the reference period, was in one of the following situations:

- did any work for pay or profit for at least one hour, including a familiar gain in money or gender;
- was not working but had jobs from which was temporarily absent;
- had a business, but was temporarily not working for a specific reason;
- was in a pre-retirement situation while working.

Unemployment rate: ratio between the unemployed population and the labour force.

U.R. (%) = (Unemployed population / Labour force) x 100

Employment rate (15 and over): ratio between the employed population and the working age total population (15 and over).

E.R. (%) = (Employed population / Total population 15 and over) x 100

For the indicators selected for monthly dissemination, it was considered the age subgroup of those aged 15 to 74.

For a more detailed definition of the concepts and methodological features of this statistical operation, consult the <u>Labour</u> <u>Force Survey</u> or the <u>Monthly Employment and Unemployment Estimates</u> methodological documents (both only in Portuguese) available at the Statistics Portugal website.

Next Press Release:

3 April 2018: "Monthly Employment and Unemployment Statistics - February 2018".

4 April 2018: Eurostat News Release.