



March, 30th 2015

Monthly Employment and Unemployment Estimates February 2015

Unemployment rate estimated at 14.1%

The unemployment rate estimate for February 2015 was 14.1%. This value is up 0.3 percentage points from the one estimated for January 2015.

The unemployed population was estimated to be 719.6 thousand people, up 1.7% from January 2015 (more 11.7 thousand). The employed population was estimated to be 4,399.9 thousand people, decreasing 0.3% (less 11.1 thousand) from the previous month.

For these estimates, it was considered the population aged 15 to 74 and the values were seasonally adjusted.

Introductory note

In the present Press Release, we proceed with the dissemination of the monthly estimates of the employed and unemployed population (and corresponding rates) for February 2015.

The monthly estimates refer to centred moving quarters, where the reference month corresponds to the central month of each moving quarter (see note 1 at the end of the Press Release). In fact, the reference month of the present Press Release (February 2015) corresponds to the central month of the quarter consisting of the months from January to March 2015.

Unless otherwise stated, the data series are seasonally adjusted, having been decided to highlight, in the analysis, the comparison with the more recent periods. The original data series, not seasonally adjusted, are available in Tables 1 and 2 of the annex and at the Statistics Portugal Portal.

The indicators analyzed refer to persons aged 15 to 74 (as in the Eurostat News Release), which differs from the criterion adopted at the Statistics Portugal quarterly releases (people aged 15 and over, in line with the concepts in force of the International Labour Organization).

Decrease of the employed population and of the employment rate

In February 2015, the employed population was estimated to be 4,399.9 thousand people, decreasing by 0.3% from the previous month (less 11.1 thousand people).

The employed population decreased for adults (25 to 74 years old) (0.3%; 12.2 thousand) and for men (0.5%; 10.8 thousand), remained unchanged for women and increased for young people (15 to 24 years old) (0.4%; 1.1 thousand).

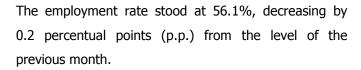
Monthly Employment and Unemployment Estimates – February 2015

80 thos

1/6

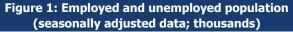


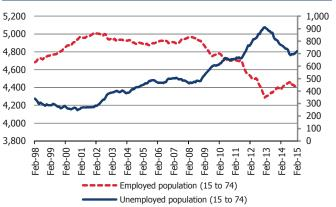




The employment rate of men (59.6%) exceeded that of women (52.9%) by 6.7 p.p.. The former decreased by 0.3 p.p. from the previous month while the latter did not change.

The employment rate of adults was 61.7% and that of young people was 22.4%. The former is down 0.1 p.p. from last month level and the latter is up 0.1 p.p..





Increase of the unemployed population and of the unemployment rate

The unemployed population, estimated to be 719.6 thousand people, increased 1.7% from the previous month (11.7 thousand people).

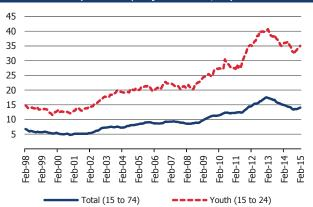
The unemployed population increased for all groups considered: adults (1.3%; 7.8 thousand), men (2.1%; 7.4 thousand), women (1.2%; 4.3 thousand) and young people (3.0%; 3.9 thousand).

The unemployment rate stood at 14.1%, up 0.3 p.p. from the previous month, for which contributed the increase in the unemployed population and the decrease in the employed population.

The unemployment rate of women (14.3%) exceeded that of men (13.8%) by 0.5 p.p.. The former increased 0.2 p.p. and the latter 0.3 p.p..

The youth unemployment rate stood at 35.0%, having increased 0.5 p.p. from the previous month. The adults' unemployment rate stood at 12.4% and increased by 0.2 p.p. from the previous month.

Figure 2: Total and youth unemployment rate (seasonally adjusted data; %)



The unemployment rate not seasonally adjusted stood at 14.5%, up 0.4 p.p. from the previous month level and down 0.8 p.p. from February 2014.





Table 1: Employed population and employment rate by sex and age group (15 to 74)										
		Seasonally adjusted data				Not seasonally adjusted data				
	Feb 2014	Nov 2014	Dec 2014	Jan 2015	Feb 2015 (p)	Feb 2014	Nov 2014	Dec 2014	Jan 2015	Feb 2015 (p)
		Thousands								
Employed population (15 to 74)	4,387.9	4,432.4	4,417.7	4,411.0	4,399.9	4,361.1	4,427.7	4,397.6	4,387.0	4,374.1
Men (15 to 74)	2,248.3	2,264.8	2,256.5	2,250.7	2,239.9	2,230.3	2,264.9	2,245.9	2,236.2	2,221.7
Women (15 to 74)	2,139.6	2,167.6	2,161.3	2,160.4	2,160.0	2,130.8	2,162.7	2,151.7	2,150.8	2,152.4
Youth (aged 15 to 24)	243.8	244.3	244.1	245.7	246.8	236.3	243.9	239.6	241.2	240.5
Adults (aged 25 to 74)	4,144.1	4,188.1	4,173.6	4,165.3	4,153.1	4,124.8	4,183.8	4,158.0	4,145.8	4,133.6
					%	b				
Employment rate (15 to 74)	55.7	56.5	56.4	56.3	56.1	55.4	56.5	56.1	56.0	55.8
Men (15 to 74)	59.5	60.3	60.2	59.9	59.6	59.1	60.3	59.9	59.5	59.1
Women (15 to 74)	52.2	53.0	52.9	52.9	52.9	52.0	52.9	52.6	52.7	52.7
Youth (aged 15 to 24)	22.1	22.2	22.2	22.3	22.4	21.4	22.2	21.8	21.9	21.8
Adults (aged 25 to 74)	61.2	62.1	61.9	61.8	61.7	60.9	62.0	61.7	61.5	61.4

Source: Statistics Portugal, Labour Force Survey

Note: (p) - Provisional estimates.

Table 2: Unemploye	ed populat	ion and	unempl	oyment	rate by	sex and	age gro	up (15 to	74)	
	Seasonally adjusted data				Not seasonally adjusted data					
	Feb 2014	Nov 2014	Dec 2014	Jan 2015	Feb 2015 (p)	Feb 2014	Nov 2014	Dec 2014	Jan 2015	Feb 2015 (p)
		Thousands								
Unemployed population (15 to 74)	767.3	693.5	698.1	707.9	719.6	788.1	698.3	708.9	720.4	739.0
Men (15 to 74)	391.2	347.3	346.5	352.0	359.4	402.9	349.5	351.9	359.7	370.2
Women (15 to 74)	376.1	346.2	351.6	355.9	360.2	385.2	348.7	357.0	360.7	368.8
Youth (aged 15 to 24)	137.7	122.8	125.8	129.2	133.1	141.6	125.6	129.4	132.2	136.8
Adults (aged 25 to 74)	629.7	570.6	572.3	578.7	586.5	646.5	572.6	579.5	588.2	602.2
					0/	Ď				
Unemployment rate (15 to 74)	14.9	13.5	13.6	13.8	14.1	15.3	13.6	13.9	14.1	14.5
Men (15 to 74)	14.8	13.3	13.3	13.5	13.8	15.3	13.4	13.5	13.9	14.3
Women (15 to 74)	15.0	13.8	14.0	14.1	14.3	15.3	13.9	14.2	14.4	14.6
Youth (aged 15 to 24)	36.1	33.5	34.0	34.5	35.0	37.5	34.0	35.1	35.4	36.3
Adults (aged 25 to 74)	13.2	12.0	12.1	12.2	12.4	13.5	12.0	12.2	12.4	12.7

Source: Statistics Portugal, Labour Force Survey

Notes: (p) - Provisional estimates.



1. PRESENTATION NOTE OF THE MONTHLY RELEASE OF LABOUR FORCE SURVEY ESTIMATES BRIEF SYNTHESIS

With the release of the results for October 2014, Statistics Portugal initiated a monthly release of Labour Force Survey estimates for the main labour market indicators in addition to the usual quarterly estimates releases (for more information, see detailed note previously disclosed, only available in Portuguese). In the present Press Release, we proceed with the dissemination of the monthly estimates for February 2015.

With this initiative, Statistics Portugal intends to provide to users monthly updated information on labour market recent developments, allowing, at the same time, a more complete reading picture than that provided so far by Eurostat in its monthly releases of the unemployed population and unemployment rate estimates for Portugal. With this dissemination, Statistics Portugal satisfies also a specific requirement from the PEEIs (Principal European Economic Indicators).

Taking advantage of the continuous nature of the Labour Force Survey collection process (see the "Technical note", below), it is possible to monthly obtain estimates related to successive sets of three months (moving quarters), assuring consistency with the quarterly released estimates. The use of data collected exclusively from the Labour Force Survey leads to revisions of smaller size than those arising from models that also use administrative data (registered unemployment).

The monthly estimates refer to *centred* moving quarters, where the reference month corresponds to the central month of each moving quarter. In fact, the reference month of the present Press Release (February 2015) corresponds to the central month of the quarter consisting of the months from January to March 2015.

In consequence, the monthly changes are calculated on values that contain common months. The comparison of moving quarters without common months should to be done in relation to reference months three months earlier.

The option for disseminating centred moving quarters series aimed at avoiding delays in the detection of turning points in the economic cycle that arise from the use of simple moving averages, but it implies that the estimates for the latest released moving quarter are provisional (see "Revisions" section, below).

As estimates of centred moving quarters, the values (not seasonally adjusted) of the reference months February, May, August and November of each year correspond to the estimates of the 1^{st} , 2^{nd} , 3^{rd} and 4^{th} natural quarters, respectively, whose results are released and analyzed with greater detail in the quarterly release of Labour Force Survey estimates.

Information available

The data series selected for monthly releases refer to both employed and unemployed population, by sex and age group, and to the corresponding rates. In relation to these data series, it should be noted the following:

- For the purpose of creating long monthly data series needed for subsequent adjustment of seasonality, the two latest data series of the Labour Force Survey (from 1998 to 2010; from 2011 onwards) were previously linked.
- The data series analyzed in this Press Release are seasonally adjusted, having been decided to highlight, in the analysis, the comparison with the more recent periods. As agreed, Eurostat began to use these estimates in its unemployment monthly releases. The original data series (not seasonally adjusted; as in the Statistics Portugal quarterly releases), are available in Tables 1 and 2 of the annex and at the Official Statistics Portal.
- The indicators analyzed in this Press Release were calculated for the age subgroup of those aged 15 to 74 (as in the Eurostat News Release), which differs from the criterion adopted at the Statistics Portugal quarterly releases (people aged 15 and over, in line with the concepts in force of the International Labour Organization).

The back series for all the released and analyzed indicators in this Press Release, since February 1998 (quarter from January to March 1998), are available at the Official Statistics Portal.

(to be continued)







(continuation)

Revisions

The monthly released data are subject to revisions. The revisions come, on one hand, from the updating of the seasonally adjusted data series whenever a new observation is added and, on the other hand, from the definitive estimates then obtained for the last month (moving quarter).

The estimates for the latest month (moving quarter) are provisional, since this quarter is composed of two months for which the data collection process from the Labour Force Survey has been completed and of one month for which a forecast was done based on time series models (state space models for exponential smoothing). In the next Press Release, the collection process for the three months of that quarter will have already been concluded, hence the corresponding estimates will be reviewed and their definitive value will be published.

The impact of those revisions, measured by the difference between the estimates now released for January 2015 (definitive estimates) and the ones for that month published last Press Release, is the following:

Revision of January 2015 estimates - main indicators								
	Unit	Seasonally adjusted data	Not seasonally adjusted data					
Employed population (15 to 74) Unemployed population (15 to 74)	Thousands	- 30.3 24.7	- 31.9 25.5					
Employment rate (15 to 74) Unemployment rate (15 to 74)	p.p.	- 0.4 0.5	- 0.4 0.5					
Youth unemployment rate (15 to 24) Adults' unemployment rate (25 to 74)		0.9 0.5	1.0 0.5					



2. TECHNICAL NOTE

The main purpose of the Labour Force Survey is to characterise the population in terms of the labour market. It is a quarterly sample survey, addressed to families occupying the same dwelling in the national territory, which makes available quarterly and annual data.

Most of the characteristics observed in this survey report to the situation in one pre-defined week (from Monday to Sunday), known as *reference week*. Reference weeks are uniformly distributed throughout the quarters and years. The interviews usually take place in the week following the reference week. These characteristics allow to monthly obtain estimates for three months periods without decreasing the estimates precision.

The information is obtained directly, through computer-assisted interview, by using a mixed data collection mode: the initial interview is done face-to-face by an interviewer visiting the household and the other five interviews are done by telephone, if certain requirements are met. Published data were calibrated by using the population estimates calculated from the final results of Census 2011.

Concepts

Unemployed: person aged 15 and 74 who, during the reference period, was simultaneously in the following situations:

- without work, i.e. was not in paid employment or self-employment;
- seeking work, i.e. had taken specific steps in a specified recent period (reference period or the three previous weeks) to seek paid employment or self-employment; and
- currently available for work, i.e. was available for paid employment or self-employment during the reference period.

Employed: person aged 15 and over who, during the reference period, was in one of the following situations:

- did any work for pay or profit for at least one hour, including a familiar gain in money or gender;
- was not working but had jobs from which was temporarily absent;
- had a business, but was temporarily not working for a specific reason;
- was in a pre-retirement situation while working.

Unemployment rate: ratio between the unemployed population and the labour force.

U.R. (%) = (Unemployed population / Labour force) x 100

Employment rate (15 and over): ratio between the employed population and the working age total population (15 and over).

E.R. (%) = (Employed population / Total population 15 and over) \times 100

For the selected indicators monthly disseminated, it was considered the age subgroup of those aged 15 to 74 (see Note 1).

For a more detailed definition on the concepts and the methodological characteristics of the Labour Force Survey, see the quarterly publication "Employment Statistics", available only in Portuguese, at http://www.ine.pt/portal/page/portal/PORTAL_INE/Publicacoes.

Due to rounding, totals may not correspond exactly to the sum of the parts.

Next Press Release:

29 April 2015: "Employment and Unemployment Statistics - March 2015".

30 April 2015: Eurostat News Release.